

24 September 2020

DISPOSAL OF INVESTMENT IN ASPI

A dual track process

Table of Contents

- I. Key Transaction Features
- 2. ASPI Proposed Settlement Agreement
- 3. Appendix



Executive Summary

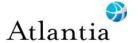
- On 24 September 2020 Atlantia Board of Directors approved a dual track process for separating the company and Autostrade per l'Italia ("ASPI")
 - Sale of ASPI entire 88% stake via a competitive auction
 - 2 Spin-off of ASPI from Atlantia Group
 - ✓ Spin-off into a newco, Autostrade Concessioni e Costruzioni ("ACC"), of a 55% stake in ASPI and contribution of the remaining 33% stake held by Atlantia in exchange for a participation in ACC to be sold to third parties
 - ✓ Atlantia shareholders to receive one new share of ACC per each Atlantia share
 - ✓ Transaction would create a new listed group focused on motorway operations and construction, domestic market and defensive risk/reward profile
 - ✓ EGM called to approve the plan on 30 October 2020⁽¹⁾
- Transaction to allow both Atlantia and ASPI to better pursue their own strategies, leveraging on their respective strengths

(I) Resolution is passed with at least 2/3 of the represented capital voting in favor

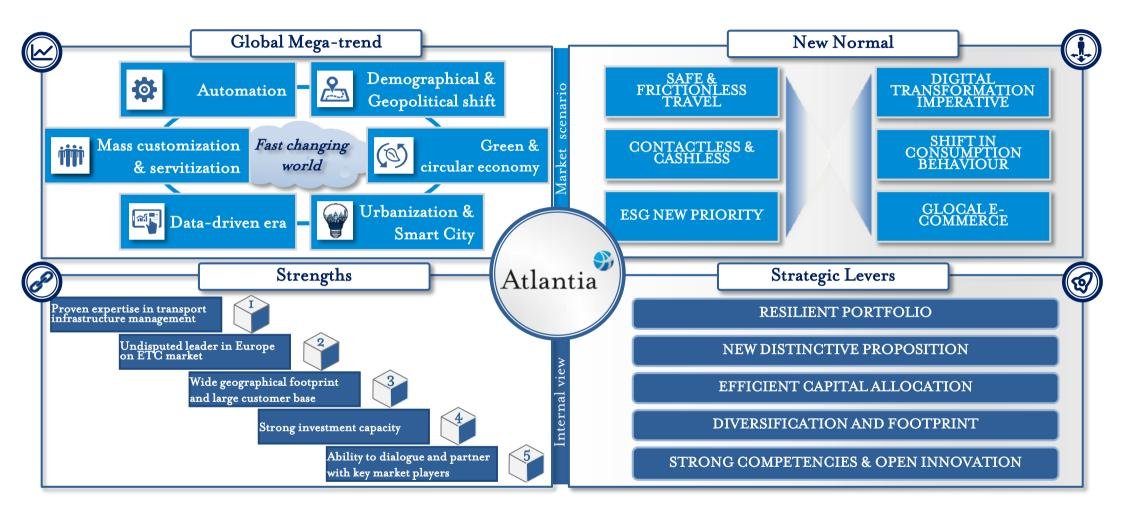


Rationale

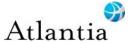
- Atlantia and ASPI to focus on different businesses, geographies and risk/reward profiles
 - ✓ Unique asset features
 - ✓ Different risk/reward profiles
- Dual track procedure will guarantee a fully transparent market transaction
 - ✓ Process to sell controlling stake in ASPI open to private or state-owned entities
 - Equal treatment of all investors involved
- Approval of settlement agreement with the Italian Government (condition to proceed) setting a clear regulatory framework for a market transaction
- Net proceeds from the transaction to allow Atlantia to reduce its debt and / or pursue new investments
- Transaction to allow Atlantia to focus on:
 - An internationally diversified investment portfolio
 - ✓ New business opportunities in the "people-on-the-move" industry



Atlantia Value Creation Drivers



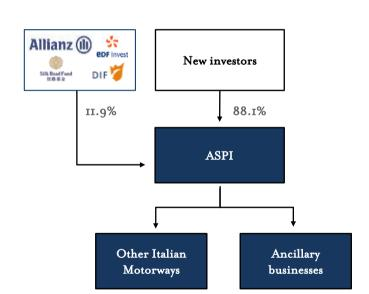
• From a pure infra player to a global service provider for "people-on-the-move" in a fast-changing environment



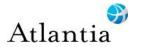
Transaction features

 Transaction to envisage an all cash sale of the 88.1% stake in ASPI share capital

- Targeted investors: infrastructure funds, pension funds, insurance companies, SWFs, financial institutions
- Atlantia not to provide reps and warranties in line with the spin-off alternative
- Effectiveness of the transaction subject to certain condition precedents (see slide 10)



Final structure



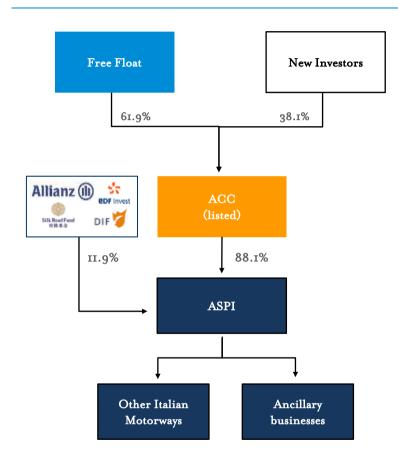
2) Spin-off plan of ASPI

Main steps of the transaction

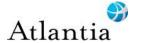
(Contextual steps at the effective date of the spin-off)

- A Proportional spin-off of a 55% stake in ASPI into ACC (out of the total 88.1% held by Atlantia)
- B Contribution in kind by Atlantia of its remaining 33% stake in ASPI into ACC in exchange for a ca. 38% stake in ACC, with this interest also to be sold again as part of a competitive process to third-party investors
- C Admission to listing of ACC shares concurrent to the spin-off/contribution
 - ACC bylaws to provide a slate voting system for the appointment of the BoD, in line with the one envisaged by the bylaws of Atlantia
- Effectiveness of the transaction subject to certain condition precedents (see slide 10)

Final structure



Atlantia can avoid to finalize the spin-off transaction in the event of a direct sale of the entire stake in ASPI (In such event, a new EGM is to be called to revoke spin-off project)





Spin-off plan of ASPI

Main Steps of the Transaction (1/2)

De-merger Plan

• On 24 September, the Board of Directors of Atlantia proposed for the approval of the EGM the partial proportional spin-off of Atlantia with transfer to ACC of a 55.0% stake in ASPI (out of the total 88.1% held by Atlantia)



- Contribution
 of ASPI's
 33% stake
 into ACC
- Contribution in kind by Atlantia of its remaining 33.1% stake in ASPI into ACC
 - Upon spin-off and contribution, Atlantia receives a 38.1% stake in ACC
 - Contribution made at the date of the spin-off effectiveness
- Atlantia intends to sell in full its 38.1% stake ACC (in one or more tranches) to third party investors





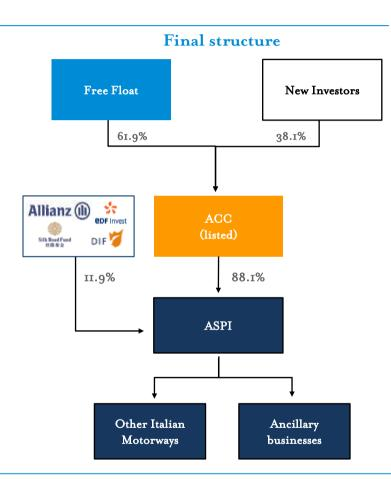



Spin-off plan of ASPI

Main Steps of the Transaction (2/2)



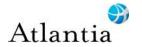
- Effectiveness of the spin-off and contribution after the fulfilment of the Condition Precedents (see slide 10 for details)
- No financial debt in ACC at the effective date
 - Except for the debt to be raised to cover the exercise by ASPI minority shareholders of the tag along right (as per the company's ASPI by-laws)
- Admission to listing of ACC shares concurrent to the spin-off and contribution



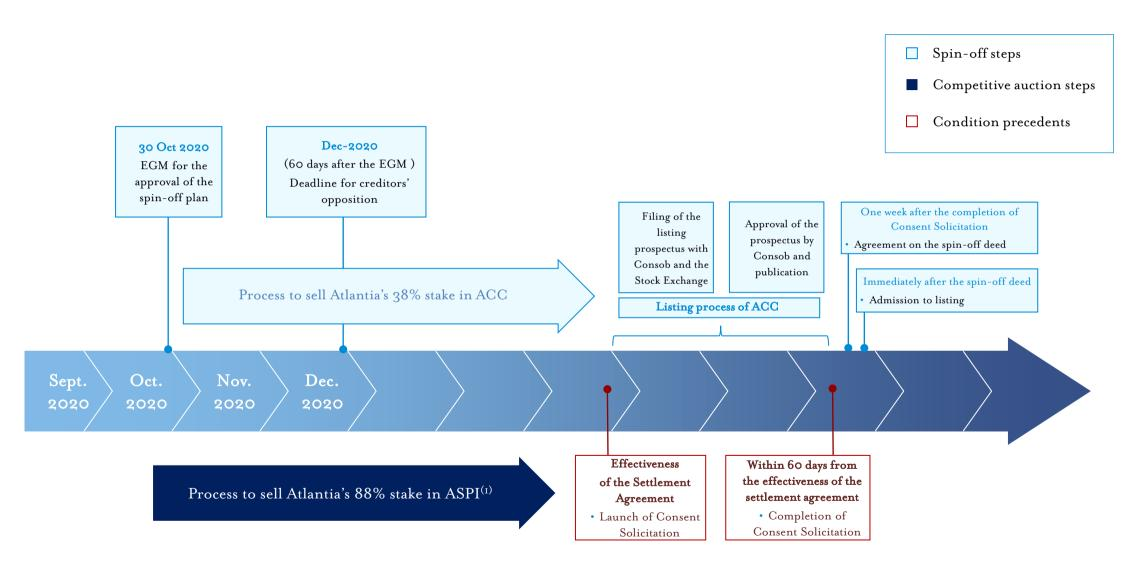


Condition Precedents

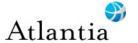
- The effectiveness of the transaction is subject, inter alia, to:
 - Effectiveness of the settlement agreement bringing to an end the dispute over allegations of serious breaches of ASPI's concession arrangement, of the related Addendum and the related Financial Plan;
 - Clearance from the Grantor in accordance with ASPI's Single Concession Arrangement;
 - The receipt of waivers of contractual remedies or of consent from the holders of bonds issued by Atlantia and ASPI and/or from counterparties in any outstanding related contract
 - The consent solicitation and the release of guarantees currently issued by Atlantia on part of ASPI's debt
 - Full repayment by ASPI of any outstanding shareholder loan granted to it by Atlantia.
- In addition the spin-off is subject to:
 - Approval of the prospectus by Consob
 - Borsa Italiana clearance
- In addition the direct sale of the 88% in ASPI as well as the sale of 38% in ACC is subject to:
 - The non-exercise of Golden Power rights by the Prime Minister of Italy
 - Clearance from the Antitrust Authority and other relevant authorities



Indicative Timetable⁽¹⁾



(I) Illustrative timing subject to condition precedents as detailed in slide 10



ASPI Key Investment Highlights

Key features

Key facts

Unique asset

- One of the largest toll-road concessions in Europe
 - €4.Ibn revenues 2019A
 - ~46.8k average daily traffic in 2019A (# vehicles)
 - 7,000+ employees across 6 concessions in total



Core Italian infrastructure

- Largest toll-road asset in Italy, covering 50%+ of the Italian motorway system
 and comprising the main North-South route (AI Milan-Naples)
- Strategic importance of the Italian motorway system

Strategic infrastructure asset

- 15 regions and 60 provinces served
- 6 different toll highway concessionaires

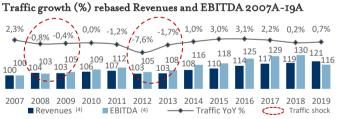
Defined regulatory framework, ahead of closing

- Regulatory clarity (effective ahead of closing of the transaction)
- Long term concession, with high visibility for the next 18 years (until 2038)
- **Highly scrutinised asset** base underpinned by a **clear investment plan** towards becoming best-in-class infrastructure asset in Europe



Defensive cash flow business, with proven ability to recover from traffic shocks

- Solid and visible cash flow generation expected in the mid / long-term, allowing for commensurate returns to shareholders post closing of the transaction
- Mature asset underpinned by defensive EBITDA margin / profitability
 - Dispute settlements almost entirely provisioned in the company accounts, with EBITDA expected to normalize and return to historical levels
- Proven ability to quickly recover from traffic downturns



New management, enacting a full transformation plan

- New management team
- Full transformation plan ongoing
- Integrated business model (design, construction, operation and technology) to drive future mobility
- Launched deep assessment and renovation of the network
 - 500+ interventions on main bridges and viaducts
 130+ works on overpasses

Source: Company information, IHS Note: Network length includes also subsidiaries / other concessions; traffic including ASPI concession only

(I) Revenues and EBITDA rebased to 100 in FY2007; EBITDA adjustments incl. impact from collapse of Polcevera bridge

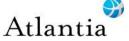


Table of Contents

- I. Key Transaction Features
- 2. ASPI Proposed Settlement Agreement
- 3. Appendix



New Regulatory Framework




- On 11 July 2020 ASPI proposed a new comprehensive settlement to solve disputes raised after Genoa incident
 - €3.4bn total settlement amount
 - Mutual and definitive withdrawal of all the pending litigations between Grantor and Concessionaire
 - Mutually agreed interpretation of art. 35 of Law Decree 162/2019 (so called "Milleproroghe")



- On 14 Sept. 2020 ASPI submitted a new update of the Economic and Financial Plan ("EFP") as per Law Decree 162/2019 (so called "Milleproroghe")
- EFP drafted on the basis of the guidelines set by Autorità di Regolazione dei Trasporti ("ART"), as reasonably applied in view of best market standards and taking into account the interactions with relevant Ministries

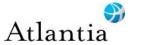
• The proposal of settlement and the updated EPF are waiting for their finalization and formal approval by MIT and MEF following which the relative authorization process required by the law will commence (indicatively 6 months)



A Proposed Settlement Amount

Planned cash-out Amount of which ~ €1.0bn Tariff Tariff discounts for customers of the whole network and/or €1.5bn Discounts 2021-2025 Genoa region citizens Additional works included in ASPI new regulatory EFP Additional Amount not remunerated in tariffs €1.2bn 2020-2025 works Reconstruction of the new Genoa bridge Genoa • Indemnification to victims and enterprises €0.7bn Community by 2021 • Other compensatory measures to the Genoa community Support Total settlement amount⁽¹⁾ €3.4bn

(1) Fully provisioned in ASPI accounts

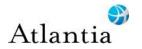


B New Economic and Financial Plan The ART Model

- The ART model envisages regulatory periods of five years and a price cap formula to set tariffs based on three different tariff components⁽¹⁾
 - Operational charge ("Componente tariffaria di gestione") to remunerate operating costs and capital charges of non-revertible assets
 - 2 Construction charge ("Componente tariffaria di costruzione") to remunerate capital charges of revertible assets, including goodwill
 - Additional charge ("Componente tariffaria per oneri integrativi") related to recovery of the revenue losses incurred in the period March-June 2020 due to Covid-19⁽²⁾

ASPI's new EFP translates ART model into a **1.75%** p.a. linear tariff increase over the 2021 – 2038 period⁽³⁾

⁽³⁾ Net of additional works (€1.2bn) not remunerated into tariffs. Excludes tariff discounts (€1.5bn).



⁽¹⁾ For the implementation of the EFP 2018 represents the "Base Year" and 2019 represents the "Bridge Year". 2020 - 2024 represents the first 5-year regulatory period.

⁽²⁾ Impacts of potential future pandemic waves to be compensated time by time as for all the other Italian concessionaires.

(B) New Economic and Financial Plan

- Operational charge
- The operational charge tariff component remunerates operating costs and capital charges of non-revertible assets which are not returned to the grantor at the end of the concession

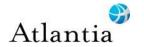
Step I Costs at the Base Year

- Costs at the Base Year include
 - Operating costs: labor costs, materials, third-party services, and other charges plus average maintenance costs of the last 5 years measured on the utilization of the renewal fund. These costs are reduced by the extramargins from ancillary services (e.g. service areas)
 - Capital charges: depreciations and remuneration of non-reversible assets (calculated based on a WACC nominal pre-tax set by ART at 7.09% for the first 5-year regulatory period)

Step 2 Costs at the Bridge Year • Costs at the Base Year are then rolled forward to the Bridge Year applying the planned inflation rate of the Italian Government minus a concession-specific productivity factor ("X") determined by ART and fixed for the 5 year regulatory period

Step 3
Calculation of operational charge

- Cost in the Bridge Year are then divided by the average traffic volumes of the five years regulatory period to obtain the operational charge
- After the first regulatory period, the operational charge is re-calculated every 5 years starting from the costs accounted in the Base Year of the new regulatory period



ASPI Proposed Settlement Agreement

(B) New Economic and Financial Plan

- 2 Construction charge
- The construction charge tariff component remunerates capital charges of revertible assets (depreciation and remuneration), including goodwill, which are financially depreciated to the end of concession:

Step I

- Costs are calculated in each year and mainly include depreciation of goodwill, depreciation and remuneration of reversible assets. They mainly depends on the expected capex plan of the company
 - such costs are calculated with reference to two clusters of assets "RAB ante" and "RAB post"
 - the remuneration of "RAB ante" is equal to a fixed IRR, and for "RAB post" is equal to the WACC set by ART every 5 years

Further details in the next slide

Step 2

- · Costs are then divided by the traffic volumes of the same year to obtain the construction charge
- Financial adjustments ("poste figurative") may be applied to the construction charge in order to smooth tariff increases during the years of the concession
 - The application of lower tariff increases generates a credit for the related loss of income to be included into the RAB, remunerated at the regulated rate⁽¹⁾ and fully amortized by the end of the life of the concession
 - The use of adjustments is neutral from a financial standpoint

(I) "Blended" rate of IRR and WACC, as described in the following chart



ASPI Proposed Settlement Agreement


- (B) New Economic and Financial Plan
- Construction Charge: RAB "ante" and RAB "post" (1/2)
- The ART model introduces a distinction between existing assets and investments already agreed-upon ("RAB ante") and new investments ("RAB post")



- Remuneration of existing assets and investments already agreed-upon ("RAB ante") benefits of a safeguard clause:
 - The remuneration of the "RAB ante" is equal to the implied internal rate of return (IRR) of the present Concession Agreement signed by ASPI in 2007 ("Convenzione Unica")
 - IRR is calculated on the basis of:
 - · Closing RAB 2019 (outflow)
 - Operating cash flows of the Concession Agreement (inflows)
- The resulting IRR is fixed for the entire life of the concession



- Remuneration of new investments is equal to the WACC as calculated by ART at each five years regulatory period:
 - · Cost of equity is based on market data and the Capital Asset Pricing Model (CAPM)
 - · Cost of debt and gearing are determined by ART on sector's average
- For the first regulatory period the WACC is equal to 7.09% (nominal pre-tax), to be reset every 5 years



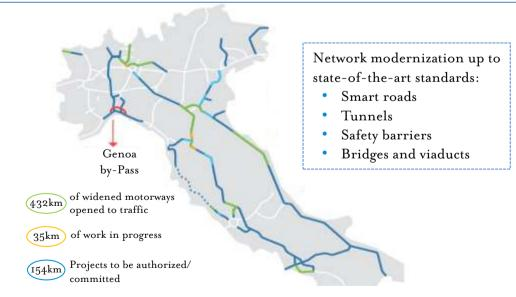
ASPI Proposed Settlement Agreement

(B) New Economic and Financial Plan

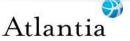
- Construction Charge: RAB "ante" and RAB "post" (2/2)
- The EFP envisages €13.2bn of new investments, representing a transformational plan in terms of operating excellence, quality standards and new engineering best practices
 - · Capex currently under completion will be remunerated according to the IRR set by the safeguard clause.
 - New capex will be included in "RAB post" and remunerated at WACC set by ART (i.e. 7.09%)⁽¹⁾
- The plan includes €2.7bn of network modernization investments. Upon request of the Grantor, ASPI is also available to add up €1.3bn of additional modernization investments in the next release of the EFP to be carried out in 2025

Capex Plan

€bn)	Executed (at 31.12.2019)	Residual by 2038
1997 Plan	6.5	1.0
2002 Plan	3.9	4.6
2007 Plan (incl. Noise Reduction)	0.3	3.0
Other capex	2.6	1.9
Network modernization		2.7
Total	13.3	13.2
Network modern. (optional)		1.3
Total		14.5



 With the exception of €1.2bn not remunerated in tariffs, as per the proposed settlement agreement with the Government



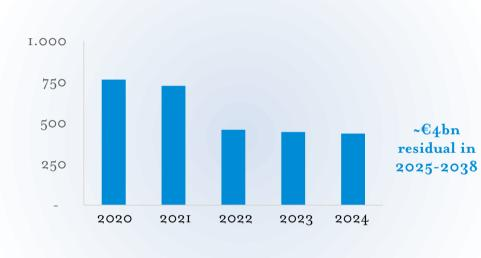
(B) The Economic and Financial Plan

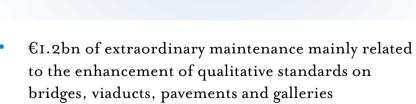
Maintenance and capex plan

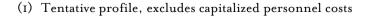
Maintenance Plan

€m

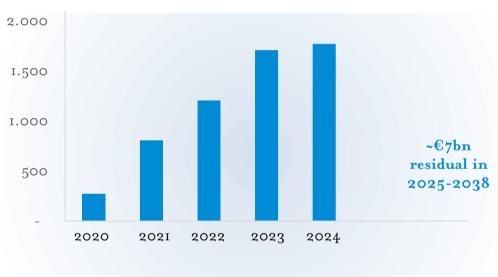












- Capex related to works under completion will be remunerated according to the IRR set by the safeguard clause
- Capex related to new investments will be remunerated according to the WACC (7.09% for the first regulatory period)

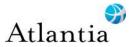
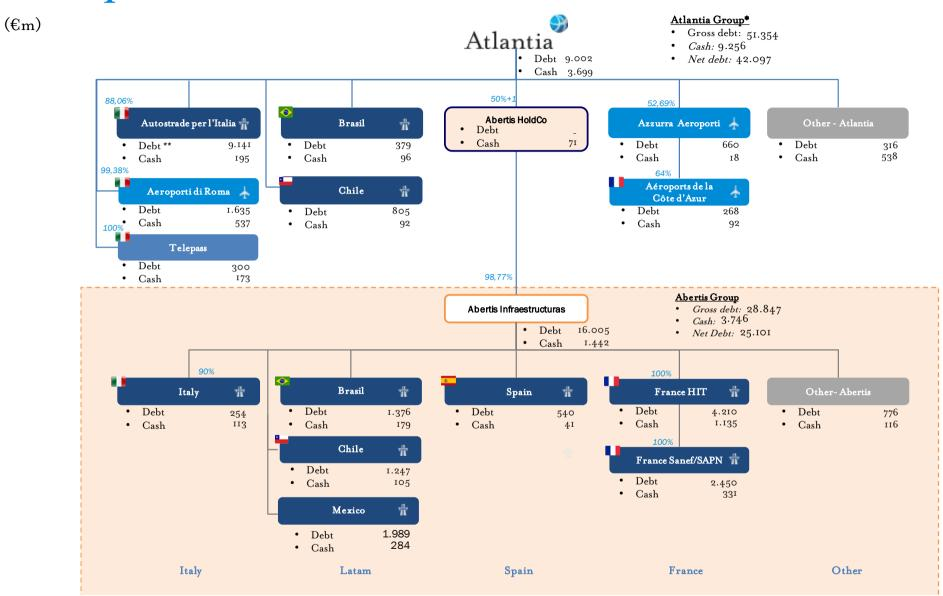


Table of Contents

- I. Key Transaction Features
- 2. ASPI Proposed Settlement Agreement
- 3. Appendix



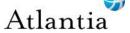
Group Debt Structure Pro-forma as of 30.06.2020(*)



^{*} Gross Debt includes bank debt and Debt Capital Market notionals (excluding hedging amounts)

Pro-forma figures as of 30.6.2020 including the effects of recent transactions (a) €650m repayment by Azzurra (holding of Nice Airport) (b) €660m new bond issuance by Azzurra on 30.7.2020 (c) ASPI's draw down of €350m from Atlantia's credit support support (d) €600m new bond issuance by HIT on 9.9.2020

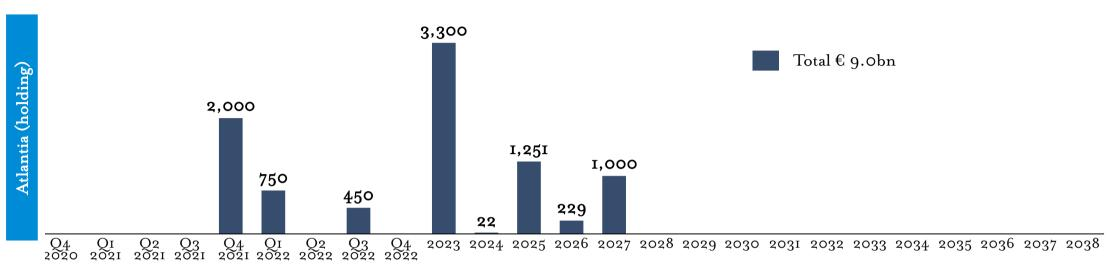
^{**} Does not includes €350m drawn down out of the total €900m of Atlantia holding financial support (intercompany debt). €4.8bn debt is guaranteed by Atlantia (excluding the make whole amounts).

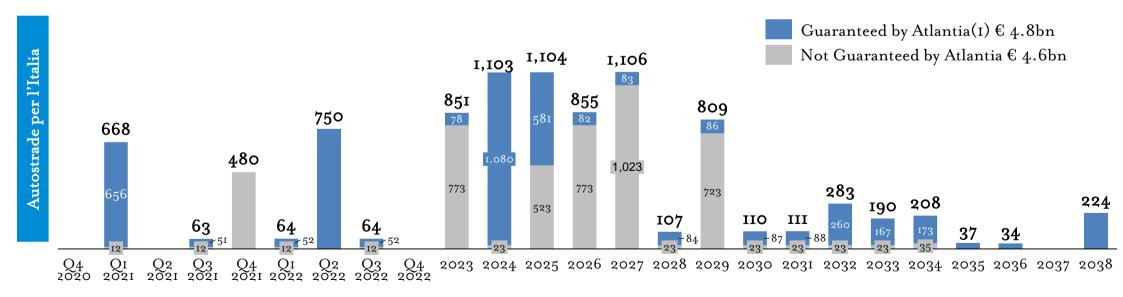


Debt Maturity Schedule

(€m)

Atlantia





(I) The downgrade of the credit ratings to sub-investment grade suffered by ASPI, could trigger, as a potential effect, the request from the EIB and the CDP of the early repayment of loans granted to ASPI totaling c.€2.1 bn (including the make-whole amount) of which €1.8bn guaranteed by Atlantia.

Disclaimer

This presentation has been prepared by and is the sole responsibility of Atlantia S.p.A. (the "Company") for the sole purpose described herein. In no case may it or any other statement (oral or otherwise) made at any time in connection herewith be interpreted as an offer or invitation to sell or purchase any security issued by the Company or its subsidiaries, nor shall it or any part of it nor the fact of its distribution form the basis of, or be relied on in connection with, any contract or investment decision in relation thereto. This presentation is not for distribution in, nor does it constitute an offer of securities for sale in Canada, Australia, Japan or in any jurisdiction where such distribution or offer is unlawful. Neither the presentation nor any copy of it may be taken or transmitted into the United States of America, its territories or possessions, or distributed, directly or indirectly, in the United States of America, its territories or possessions or to any U.S. person as defined in Regulation S under the US Securities Act 1933.

The content of this document has a merely informative and provisional nature and is not to be construed as providing investment advice. The statements contained herein have not been independently verified. No representation or warranty, either express or implied, is made as to, and no reliance should be placed on, the fairness, accuracy, completeness, correctness or reliability of the information contained herein. Neither the Company nor any of its representatives shall accept any liability whatsoever (whether in negligence or otherwise) arising in any way in relation to such information or in relation to any loss arising from its use or otherwise arising in connection with this presentation. The Company is under no obligation to update or keep current the information contained in this presentation and any opinions expressed herein are subject to change without notice. This document is strictly confidential to the recipient and may not be reproduced or redistributed, in whole or in part, or otherwise disseminated, directly or indirectly, to any other person.

The information contained herein and other material discussed at the presentation may include forward-looking statements that are not historical facts, including statements about the Company's beliefs and current expectations. These statements are based on current plans, estimates and projections, and projects that the Company currently believes are reasonable but could prove to be wrong. However, forward-looking statements involve inherent risks and uncertainties. We caution you that a number of factors could cause the Company's actual results to differ materially from those contained or implied in any forward-looking statement. Such factors include, but are not limited to: trends in company's business, its ability to implement cost-cutting plans, changes in the regulatory environment, its ability to successfully diversify and the expected level of future capital expenditures. Therefore, you should not place undue reliance on such forward-looking statements. Past performance of the Company cannot be relied on as a guide to future performance. No representation is made that any of the statements or forecasts will come to pass or that any forecast results will be achieved.

By attending this presentation or otherwise accessing these materials, you agree to be bound by the foregoing limitations.